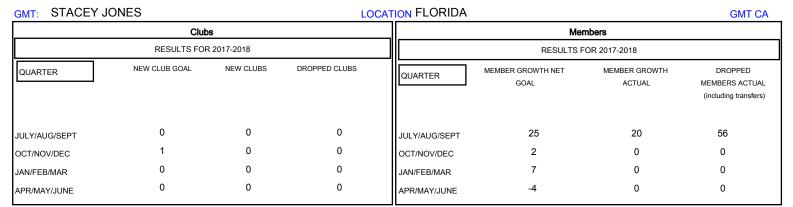
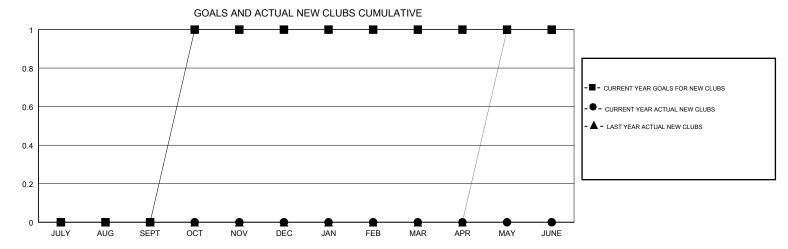


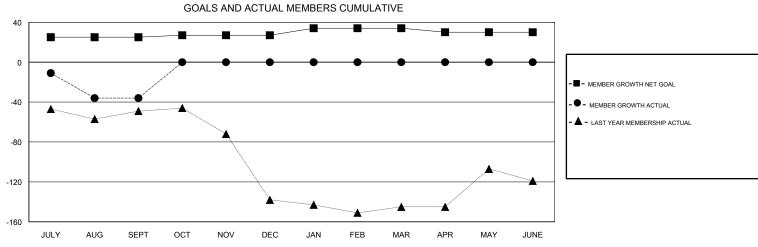
MONTHLY MEMBERSHIP PROGRESS REPORT

District 35 N

Results as of: 09/30/2017







DROPPED CLUBS: 0 DROPPED MEMBERS		11 CLUBS OF 52 ADDED 1 OR MORE NEW MEMBERS	GENDER DISTRIBUTION MALE 673 (50.45%) FEMALE 661 (49.55%) Women Percentage Fiscal Year Goal: 52%	
DECEASED	6	CLICK HERE FOR CUMULATIVE MEMBERSHIP DATA	TOTAL FAMILY UNIT MEMBERS	283
CLUB CANCELLED	0			151
OTHER	50		FAMILY MEMBERS PAYING HALF DUES	101
TOTAL	56		1	